

Electronic Course Registration (eCR) Guide for Full-Time Undergraduate Programmes

© 2021 Singapore University of Social Sciences

Contents

Topics

	Page Number
Step-by-Step Guide to Completing eCR	
1) Workstation Configuration	3
2) Step by Step	
Getting started	3
• Step 1	7
• Step 2	8
• Step 3	10

STEP-BY-STEP GUIDE TO COMPLETING eCR

1. Workstation Configuration

Students should have a PC with internet connectivity running on web browser at Internet Explorer 7.0 or greater, Firefox 16.0, Safari 5.1 or Chrome 20.

2. Step-By-Step

• Enter the **Singapore University of Social Sciences (SUSS)** website's URL: http://www.suss.edu.sg. SUSS Homepage will appear (Fig. A). On the top right corner, click on 'Login' and select 'Student Portal'.

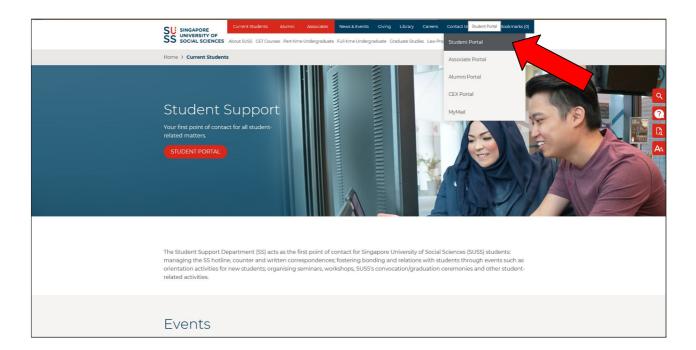


Fig. A

• Login screen will appear (Fig. B). Key in User ID and Password, then click 'Login'.

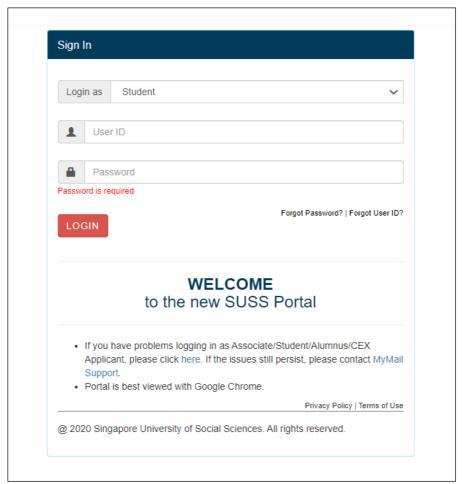


Fig. B

NOTES:

- After 60 minutes of no-activity upon logging in, you will be logged out automatically.
- If you have forgotten your password, please click on 'Forget Password'.

• Upon successful login to your Student Portal, you will see the following page (Fig. C). Click on 'E-SERVICES'.

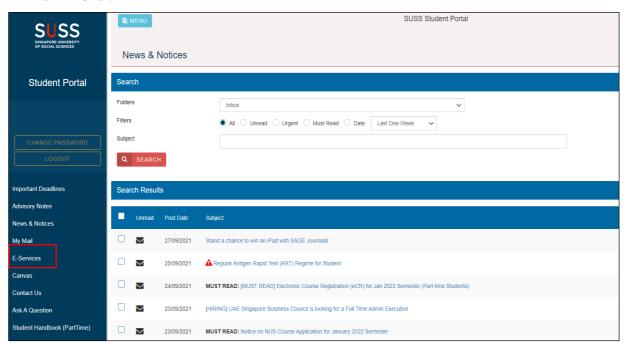


Fig. C

• Once the Student e-Services page is loaded (Fig. D), click on 'eCourse Registration' and a pre-enter page (Fig. E) will show. Please take note that e-Course Evaluation has to be completed before you can proceed with your eCR. (If e-Course Evaluation has not been done, a prompt will appear to remind you and you will not be able to proceed to eCR.)

Note: Click on 'e-Course Evaluation' link on left panel to complete evaluation.

• If you want to view your Curriculum Plan, you can click on "View Curriculum Plan" which is found on the left panel of the Student Portal. Curriculum Plans are categorized by School, followed by Programmes. Please click on the respective link to access your Curriculum Plan.

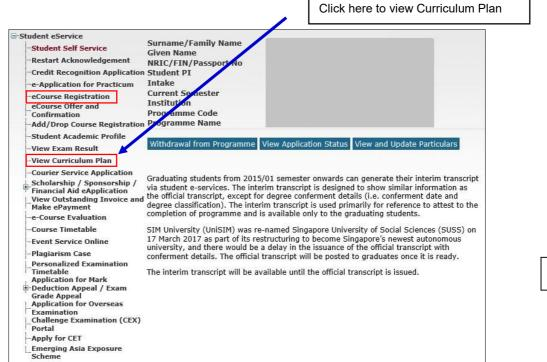


Fig. D

6

Step-1-screen:

You will see the eCourse Registration submission page (Fig. E). You can click on the "Proceed to select courses" button.

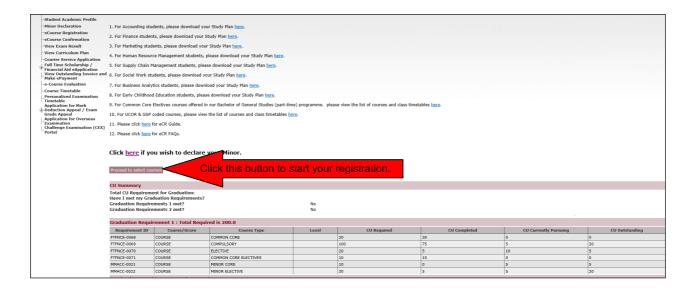


Fig. E

Step-2-screen:

Click "Add" to Choose GSP You will see the course registration page (Fig. F). Please select the class timing which you would like to attend for the prescribed courses.

If you would like to select GSP100 courses, please click on the "Add" Link under the GSP100 Courses(s) section and select the "Discipline" which you would like to select the courses from. A list of courses from that discipline will be available for your selection. Please click "Save" under the Action column after you have completed your selection (Fig F & G). You may select the GSP100 courses either as SUSS Core Unrestricted Elective or General Elective or General Elective (Minor). However please note that you are not allowed to select the course more than once with different course types.

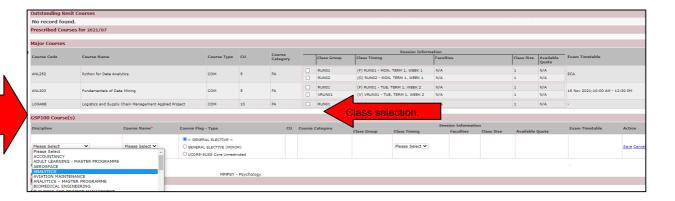


Fig. F

Outstanding Resit C							_	_										
_	ourses																	
No record found.																		
Prescribed Courses	for 2021/07																	
Major Courses																		
						Course		Session Information										
Course Code	Course Name		Course Type	Category		, -		Class Group	Class Timing		Faculti	ies		Class Size	Available Quota	Exam Timetable		
				5 F4				RUN01	(F) RUN01 - MON,	TERM 1, WEEK 1	N/A			1	N/A	1		
ANL252	Python for Data Analytics				COM	FA			RUN02	(O) RUN02 - MON	TERM 1, WEEK 1	N/A			1	N/A	ECA	
									RUN01	(F) RUNO1 - TUE,	TERM 1, WEEK 2	N/A			1	N/A		
ANL303 Fundamentals of Data Mining			COM	5	FA			VRUN01	(V) VRUN01 - TUE	TERM 1, WEEK 2	N/A 1 N		N/A	16 Nov 2021)10:00 AM - 12:30 PM				
LOG488	Logistics and Supply	cs and Supply Chain Management Applied Project			10	FA			RUN01	(O) RUN01 - SAT, - , WEEK 1		N/A	N/A 1			N/A		
GSP100 Course(s)																		
Discipline Course Name* Course Fla		Course Flag	- Tyne			CU Cours		Category			Session Information					Exam Timeta Ne	Action	
Discipline		Course Hamm		Type					.acegory	Class Group	Class Timing		Faculties	Class Size	Available	Quota	Exam time	ALU-
i				RAL ELECTIVE ~												CI	ck "Save"	
Please Select	~	Please Select ♥	O GENERAL ELECTIVE (MINOR)								Please Select ♥						ck Save	Save Cancel
				SUSS Core Unrestricted														
AEROSPACE																		
ANALYTICS				MMPSY - Psychology														
	AVIATION MAINTENANCE ANALYTICS - MASTER PROGRAMME				Toyonc													
BIOMEDICAL ENGINEERING																		

Fig. G

i. Courses with Face-to-Face or Online or Virtual Class Option

There are some courses where you can select between (1) face-to-face, (2) online or (3) virtual class options. Both the online and virtual classes are conducted online but the virtual class has a slightly different OCAS component assessment strategy from the online class.

In the example in Fig. H, there are 8 TGs for LOG205. The TGs for face to face class option are denoted with "(F)" in front of the class timing while TGs for online class option are denoted with "(O)" in front of the class timing.




Fig. H

If you have already declared your Minor selection and would like to select Minor courses, you can select your preferred Minor courses under the Minor Courses section (Fig. I).

Please click the "Submit Registration" button when done (Fig. I).

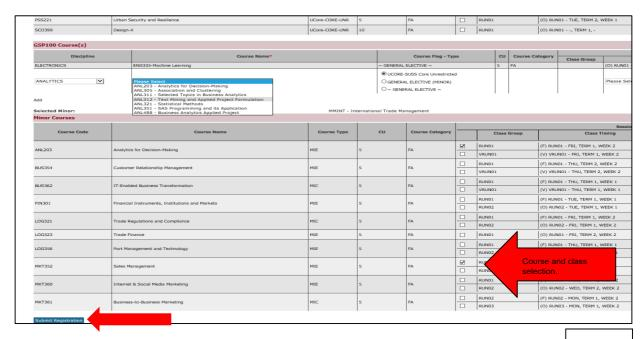


Fig. I

Step-3-screen:

The submission is done and a **Confirmation Page will appear.** Please remember to print a copy of your eCR submission (Fig. J) for reference.

Your eCR has now been completed.

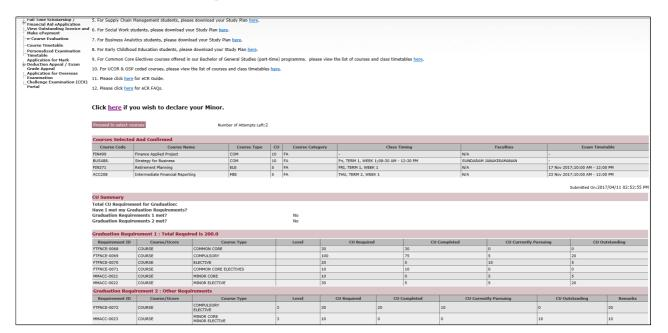


Fig. J